Environmental Limits of Using Newly Developed Progressive Polymer Protection and Repair Systems

J. Hodna, B. Dohnalkova, V. Petranek, R. Drochytka

Abstract—The paper is focused on the identification of limiting environmental factors of individual industrial floors on which newly developed polymer protection and repair systems with the use of secondary raw materials will be used. These mainly include floors with extreme stresses and special requirements for materials used. In relation to the environment of a particular industrial floor, it is necessary to ensure, for example, chemical stability, resistance to higher temperatures, resistance to higher mechanical stress, etc. for developed materials, which is reflected in the demands for the developed material systems. The paper describes individual environments and, in relation to them, also requirements for individual components of the developed materials and for the developed materials as a whole.

Keywords—Limits, environment, polymer, industrial floors, recycling, secondary raw material, protective system.

I. INTRODUCTION

RESEARCH of new protection materials, which is now in progress at the Brno University of Technology, Faculty of Civil Engineering, Institute of Technology of Building Materials and Components, deals with the development of progressive polymer materials with the use of secondary raw materials as a filler. These environmentally friendly and also economically advantageous materials will be usable as protection and repair systems on industrial and other floors. [1]

As concrete or other surfaces on mineral basis do not create a resistant, let alone comfortable environment, they are often provided with surface finishes based on polymers which ensure their sufficient resistance against workload and external effects. [1]

Such surfaces have a high mechanical resistance to pressures, abrasions, impacts and, in general, they increase the resistance of structures against mechanical loads. They feature high durability even at increased temperatures or exposure to chemical environments such as oils, oil products, acids, caustics, solvents and various detergents. Polymer protection systems have an excellent adhesion to various types of substrates such as fresh concrete, metal or wood. Their great advantages include easy applicability and quick commissioning of such structures.

The basic condition for the correct pointing of the research is identification of limiting factors of environments in which these materials should be used. Based on such information, it will be further possible to correctly specify properties which these materials should meet. [2]

The limiting factors were divided by the environment which will act on the developed materials during exploitation, on the application conditions, and also by the types of the states of substrates on which the developed materials will be applied.

The identification of limiting factors also affects the subsequent selection of raw materials utilized for the development of new materials such as binders but, in some cases, also fillers of these composite materials.

The reason for the extensive identification of limiting environmental factors is the aim to design individual types of materials covering almost the entire range of possible requirements for surface materials.

II. IDENTIFICATION OF LIMITING ENVIRONMENTAL FACTORS

A. Factors Influenced by the Types of Industrial Floors

One of the most substantial factors is the type of industrial floor on which the developed materials should be used. It's because the type of operation or more specifically the type of industry affects the chemical-physical environments in which the designed materials will be exploited.

The following types of industrial floors were identified by the most frequent anticipated applications:

- 1) Food industry
- 2) Chemical industry
- 3) Petrochemical industry
- 4) Mechanical engineering and building industries
- 5) Sanitary clean operations
- Health service, e.g. antibacterial finishes, resistance to disinfectants
- 7) Others, e.g. antistatic finishes production of electrical components, computer rooms, server rooms

B. Types of Application Environments

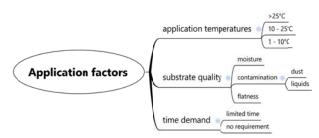
Limiting factors based on the type of industry, but they must be further specified very exactly so that the portfolio of designed materials meets almost all varied conditions.

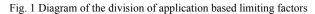
One of the very substantial effects limiting the type of material usable for a particular application is limiting factors based on the application environment and conditions for the application of developed materials:

J. Hodna is with the Brno University of Technology, Faculty of Civil Engineering, Institute of Technology of Building Materials and Components, Veveri 331/95, Brno 602 00, Czech Republic, (phone: +420541147521; e-mail: hodna.j@fce.vutbr.cz).

B. Dohnalkova, V. Petranek, and R. Drochytka are with the Brno University of Technology, Faculty of Civil Engineering, Institute of Technology of Building Materials and Components, Veveri 331/95, Brno 602 00, Czech Republic, (e-mail: vacenovska.b@fce.vutbr.cz, petranek.v@fce.vutbr.cz, drochytka.r@fce.vutbr.cz).

International Journal of Architectural, Civil and Construction Sciences ISSN: 2415-1734 Vol:9, No:5, 2015





C. Types of Environments of Designed Materials Exploitation

Crucial and at the same time common are effects arising from a particular environment in which the designed materials will be used. It is very important to know in details the technologies used on individual floors. It very often happens that not all alternatives of exploitation of surface materials are mentioned in the specification. For example, it is not mentioned that at regular shutdowns surface materials get in contact with a quite different environment (liquids) than in common operation. [4]

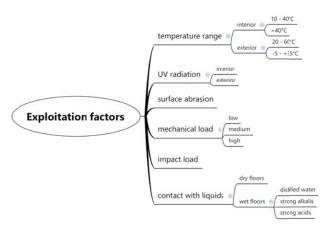


Fig. 2 Diagram of the division of exploitation based limiting factors

The knowledge of the operating and environmental conditions which will act on the repair part is essential. Operating conditions or environmental effects cause response (effect). Response may occur in various parts of the repaired part of a structure: on the surface, in the repair material, in the steel reinforcement, on the contact, as well as in the original substrate, etc. [4]

III. IDENTIFICATION OF LIMITING FACTORS IN INPUT RAW MATERIALS

The selection of input raw materials for the development of new repair materials represents an important and complex process at which it must be understood what the user expects, what the operating and environmental conditions require, but it is also necessary to take the method of application into consideration. After specifying clear requirements and defining material properties, it is possible to proceed to the selection of suitable materials. [5] For selection, we must perfectly know all properties of raw materials and materials. Materials must feature mutual compatibility since there should be a perfect co-action of the existing and repair materials. Sometimes more than one material or also a set of materials is suitable. The final selection of raw materials and materials is carried out on the basis of the relation between the price, working characteristics and the technological demand of repair execution. [4]

IV. REQUIREMENTS FOR THE PROPERTIES OF PROTECTION AND REPAIR MATERIALS AND THE CONSEQUENCES OF THEIR INCORRECT SELECTION

The final properties of protection and repair materials are important as early as the selection of suitable materials for the repair to be of high quality. These properties can be divided to three groups.

A. Load Capacity Requirements

The basic requirements for load capacity can include, in particular, a sufficient adhesion to the substrate and cohesion of the material alone, low volume changes, minimum shape deformation at load and minimum shrinkage during the material curing. The material used for reconstructions and repairs should have a comparable modulus of elasticity to the original surface. [4]

If any of the requirements are not met, there is a risk of consequences summarized in Table I.

TADLET

TABLET								
LOAD CAPACITY REQUIREMENTS								
Function	Key material	Consequences of incorrect selection						
requirements	properties	of material						
Cohesion with substrate	Sufficient adhesion to	Low cohesion with substrate,						
	substrate and cohesion	separation of repair materials from						
	of material alone	substrate						
	Low volume changes	Cracks in repair materials, their separation from substrate						
Load capacity required by structural engineer	Modulus of elasticity comparable to original material	In the case of significantly differen modulus of elasticity, load is no transferred as expected, either the original or repair material i overloaded.						
	Minimum shape deformation at load	Load causes inadequate shape deformation of repair materials, which leads to overloading of the original materials.						
	Minimum shrinkage during material curing	Occurrences of cracks, stress in the repair material-substrate contact; due to shrinkage the ability of repair materials to transfer load is reduced.						

B. Requirements for Properties in Relation to the Operating and Environmental Conditions

The developed protection material should have the same or maximally a similar coefficient of thermal expansion, high water-tightness of the system should be ensured, as well as a suitable distribution of air pores and low material permeability. Due to its application in the chemical, food and health industries, the material should be resistant to the action of aggressive gases and chemicals. Also, a high resistance to the action of ultraviolet radiation and abrasion is necessary, high tensile strength at bend and pressure, high cohesion of the system or adhesion of the finish to the substrate and resistance to abrasion and wear. [4]

Also in this case there is a risk of consequences that can lead to damage of the material if these requirements are not met. For example, volume changes caused by temperature variations can be the cause of cracks or stresses can be generated in the contact of the repair materials with the substrate. The most frequent consequence of low watertightness of the system is distortion of the material structure, impairment of mechanical properties or its degradation in extreme cases. The material may also corrode by the action of aggressive substances and chemicals.

 TABLE II

 Required Properties in Relation to the Conditions of Operation and Environment, External Loads and Durability

Function	Key material properties	Consequences of incorrect
requirements	2 1 1	selection of material
Cyclical	Maximally similar	Volume changes caused by
temperature	coefficient of thermal	temperature variations may be the
variations	expansion	cause of cracks or stresses can be
		generated at the contact of the
a :	XX: 1 / / 1/ C	repair material with the substrate
Synergic	High water-tightness of	The consequence is distortion of
action of	the system, suitable	material structure, impairment of
moisture and	distribution of air pores.	mechanical properties or its
frost		degradation in extreme cases.
Action of	Low material	Degradation of the material
aggressive	permeability (factor μ),	matrix, impairment of strength
atmospheric	high compactness. High	characteristics, development of
substances	resistance of the	reinforcement corrosion
	material to aggressive	
	gases	
Action of	Low material	Degradation of the material
chemicals	permeability (factor μ),	matrix, impairment of strength
from the	high compactness. High resistance of the	characteristics, development of reinforcement corrosion
external	material to chemicals	reinforcement corrosion
environment Action of UV		Changes in the mechanical
radiation	ultraviolet radiation	Changes in the mechanical properties of the material.
raulation	uniavioiet faulation	Typically, changes in the modulus
		of elasticity. Materials become
		"brittle"
Flowing or	High material	Erosion ("wash-out") of the
migrating	compactness, abrasion	structure surface. The action of
liquids	resistance of material	flowing liquids stresses the
inquitas	resistance of material	exposed surface by abrasion
Vehicle travel	High tensile strength at	Loss of cohesion of surface
· emere duver	bend and pressure, high	finishes. Concrete crumbling near
	cohesion of the system.	edges, etc.
	Abrasion or wear	
	resistance	
Impacts	High strength	Material destruction, loss of
		cohesion of surface finishes.
	characteristics, relatively lower modulus of elasticity, high system cohesion	

C.Requirements for Technological Intensity and Appearance Properties

Due to comfortable technological production and application processes, the materials must have a good growth of initial strengths, a suitable consistency or workability and low volume changes during curing.

When using the materials, it is necessary to monitor the method of their storage in compliance with the manufacturer's

instructions (usually provided on the package and in the material data sheet) and to process them before their guarantee period elapses. It is recommended to store most of the materials in dry places at a temperature of 5 to 20°C, preferably in original undamaged containers. [3]

After mixing the components, they must be applied on the structure under repair without delay. The so-called open period, i.e. the period from their preparation to the start of curing is different for various types of repair materials and, to large extent, it is dependent on the environmental parameters, particularly temperature. After this period elapses, curing materials cannot be "reactivated" any more, for example, by adding water. [6]

V. SUMMARY OF THE REQUIREMENTS FOR THE PROPERTIES OF PROTECTION AND REPAIR MATERIALS

According to the above mentioned it is evident that the materials must meet certain properties which are ensured in the system by the appropriate application of individual components of the system. The requirements placed on protection and repair materials can be summarized particularly by the most important:

- 1) High cohesion with substrate,
- 2) Good water-tightness, i.e. low absorption capacity,
- 3) Frost resistance at the T100 level or higher depending on the specific conditions of exposure,
- 4) Minimum volume changes caused by humidity and temperature variations,
- 5) Reduced occurrence of contraction cracks,
- 6) Modulus of elasticity which should be:
- i. lower than the modulus of elasticity of the sub-concrete if the repair material does not have static function,
- ii. the same as the modulus of elasticity of the sub-concrete if the repair material has static function,
- Compression strength or tensile strength at bend at equal or slightly higher level than the sub-concrete if the repair material has static function,
- 8) resistance to aggressive fluids depending on the specific conditions of exposure.[4]

By failure to meet any of the above-mentioned properties of protection and repair systems, their life and dependability are reduced.

Quantitative requirements for these parameters are shown in Table III.

International Journal of Architectural, Civil and Construction Sciences ISSN: 2415-1734 Vol:9, No:5, 2015

REQUIRED BASIC PARAMETERS OF PROTECTION AND REPAIR MATERIAL ACC. TO CSN EN 1504-3 [3]							
Parameter	Materials without static function		Repair materials with static function				
Farameter	Class R1	Class R2	Class R3	Class R4			
Compression strength (ČSN EN 12109)	$\geq 10 \text{ MPa}$	\geq 15 MPa	\geq 25 MPa	\geq 45 MPa			
Content of chloride ions (ČSN EN 1015-17 or ČSN EN 14629)	$\leq 0.05\%$	$\leq 0.05\%$	$\leq 0.05\%$	$\leq 0.05\%$			
Cohesion ¹ (ČSN EN 1542)	\geq 0.8 MPa	\geq 0,8 MPa	\geq 1.5 MPa	\geq 2.0 MPa			
Linked shrinkage/expansion ^{1,2} – cohesion after testing (ČSN EN 12617-4)	No requirements	\geq 0.8 MPa	\geq 1.5 MPa	\geq 2.0 MPa			
Modulus of elasticity (ČSN EN 13412 or ČSN EN ISO 6784)	No requirements	No requirements	\geq 15 GPa	$\geq 20 \text{ GPa}$			
Carbonation resistance (ČSN EN 13295)	No requirements	No requirements	$d_k \leq \text{check concrete}$ (MC(0.45))	$d_k \leq \text{check concrete}$ (MC(0.45))			
Thermal compatibility ^{1,2}							
freezing and thawing - cohesion after 50 cycles	Visual check	\geq 0.8 MPa	\geq 1.5 MPa	\geq 2.0 MPa			
ram spraying - cohesion after 30 cycles	Visual check	\geq 0.8 MPa	\geq 1.5 MPa	\geq 2.0 MPa			
dry cycling – cohesion after 30 cycles (ČSN 13687-1 to 5)	Visual check	\geq 0.8 MPa	\geq 1.5 MPa	\geq 2.0 MPa			

TABLE III Equired Basic Parameters of Protection and Repair Material Acc. to ČSN EN 1504-3 [3]

¹ The stated value is a mean value and individual values must not be lower than 75% of the stated requirement. ² The maximum allowship areal width is ≤ 0.05 mm without delemination

The maximum allowable crack width is ≤ 0.05 mm, without delamination.

VI. CONCLUSION

The aim of this paper was to carry out an identification of limiting factors which may have an influence on newly developed systems, because the knowledge of the conditions of operation and environment which will act on the repaired part is essential for the development of new protection and repair materials. For this purpose, the first step was defining various environmental factors. Based on these information sources, typical representatives of various industrial floors were defined and described and an estimation was made regarding the types of environments to which the materials developed within this project can be exposed. The limiting factors were divided by the environments which will act on the developed materials during exploitation and the application conditions, and also by the types of the states of substrates on which the developed materials will be applied.

ACKNOWLEDGMENT

This paper has been prepared with support of the project "TACR TA04010425 – Complex system of special repair materials with the use of secondary raw materials for industrial floors"

References

- Tesar, Filip. The Development of Multi-layer polymer flooring systems: thesis. Brno University of Technology. Faculty of Civil Engineering. Institute of Technology of Building Materials and Components. 2012.
- [2] Oggermüller, H, Essen, B.: Neuburg Siliceous Earth –Functional Filler in High Solid Epoxy Coatings for Heavy Duty Corrosion Protection, HOFFMANN MINERAL, Neuburg 2010.
- [3] ČSN EN 1504-3. Products and systems for the protection and repairs of concrete structures – Definitions, requirements, quality control and conformity assessment.
- [4] Dohnalkova, B., Hodna, J., Petranek, V. (2015). Expert Report "Identification of limiting environmental factors for individual industrial floors and selection of suitable fillers and binders" for the Project of Technology Agency of the Czech Republic.
- [5] Jancar, J. (2003). Introduction to Material Engineering of Polymer Composites. Brno, Czech Republic.
- [6] http://lenachemical.com.